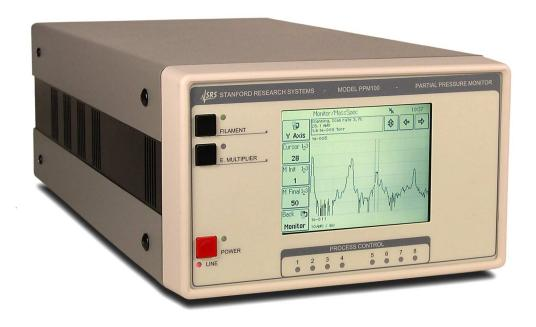
Partial Pressure Monitor for RGA

PPM100 — Stand-alone monitor for RGA



- · Stand-alone RGA controller
- · 8-channel process control
- Pressure vs. time curves
- 4 analog input/output ports
- · RS-232, GPIB and USB interfaces
- Ethernet interface
- PPM100 ... \$2295 (U.S. list)

The PPM100 is a stand-alone controller/monitor for SRS residual gas analyzers. It measures partial pressures from SRS RGAs and total pressure from up to four capacitance manometers. Graphical output is available on a touchscreen LCD display. The PPM100 includes 8-channel process control capability, four analog I/O ports, RS-232, USB and GPIB computer interfaces, and a web interface.

Residual Gas Analysis

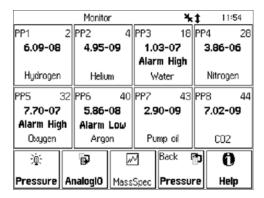
The PPM100 is designed to monitor and control a single SRS RGA. A menu driven user-interface allows the operator to

PPM100 Partial Pressure Monitor

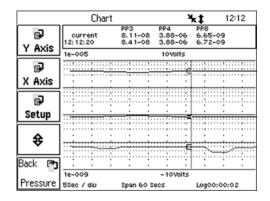
easily program RGA parameters from the front panel—i.e. no host PC is required. RGA data can be viewed as an analog scan, partial pressure vs. time, leak trend (w/ audio signal), or single mass readings. This data can also be linked to alarms, process control relays and analog ports for closed loop control of specific component gases.

Analog I/O

The PPM100 has four, configurable, analog I/O ports. These can be used as outputs to control auxiliary vacuum equipment such as heaters, actuators, ion sources, programmable logic controllers and throttle controllers. As inputs, up to four capacitance manometers can be monitored simultaneously.







Data Logging

Data from all gauges (and all analog inputs) is stored at a user defined rate. Typical applications include capturing pump down or venting curves, monitoring mass flow controller signals during deposition processes, and monitoring temperatures and other time dependent variables during bakeouts or heat treatments.

Process Control

The PPM100 provides eight relays with corresponding TTL outputs. Each channel can be linked to a specific partial pressure, status conditions (like filament on/off), the system clock, the analog I/O ports, or TTL input signals. The relays and TTL outputs can also be manually controlled from the front panel, and the status of all eight channels can be displayed.

Additionally, there are seven dedicated TTL inputs for triggering functions like filament on/off, degas, etc. All process control events are time stamped and recorded in memory and can be viewed at any time. User-programmable audible alarms and text messages can provide advance warning of potential problems.

Web Access

An embedded web server connects the PPM100 to the world wide web. The EWS can deliver measurement data to any standard internet browser. Use the EWS to monitor and control your vacuum system or to get automatic email notifications of potential or real system problems.



Display

Type Back-lit, touchscreen LCD (4.7" diag.)

Resolution 320×240 pixels

Modes Numeric, bar graph, P vs. T Units Torr, mbar, bar, Pa and micron Numeric resolution 3-digit mantissa plus exponent

Update rate 2 samples per second

Analog I/O

Ports 4 configurable analog ports

Range $\pm 12 \text{ VDC}$

Resolution 14-bit (In), 12-bit (Out)

Update rate 2 Hz Connector BNC

Capacitance Manometer

Number of gauges Simultaneous readout of up to four

capacitance manometers using the

auxiliary inputs.

Auxiliary power output ± 15 VDC, 100 mA (for CM power)

Process Control

Number of channels 8 channels with programmable

setpoint, polarity, hysteresis, delay, audio signal and text messages.

Input signals Total pressure (CM gauge), partial

pressure (RGA), voltage (analog I/O ports), time (internal clock), TTL and

gauge status.

Output signals Relay and TTL level

Relays SPDT, form C, 5A/250VAC/30VDC,

resistive load

TTL outputs Active low, opto-isolated

Manual control All channels can be operated from

the front panel.

Remote TTL control 7 opto-isolated channels (Fil on/off,

Degas on/off, Fil lockout, Keypad lockout, Data logging reset, screen enable/disable, remote enable/disable)

General

Power

Interfaces RS-232, USB, GPIB and Ethernet

interface w/ embedded web server. 90 to 264 VAC, 47 to 63 Hz, 60 W

Operating temperature 0 °C to 40 °C, non-condensing,

<90 % humidity

Weight 11 lbs

Dimensions $8.5" \times 5.25" \times 16"$ (WHD)

Warranty One year parts and labor on defects

in materials and workmanship

Ordering Information

PPM100 Partial pressure monitor

\$2295



Stanford Research Systems phone: (408)744-9040
www.thinkSRS.com